

**V.O.CHIDAMBARAM COLLEGE** 

eaccredited with 'A' Grade by NAAC with CGPA 3.31 out of 4 - 3rd Cycl Ranked 30th Position in NIRF - India Rankings 2022

Thoothukudi - 628008. Tamil Nadu.

# CRITERION - 1 CURRICULAR ASPECTS



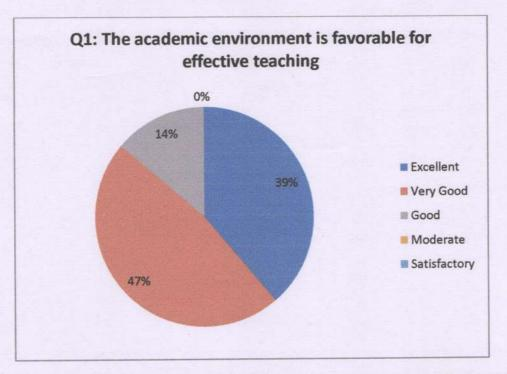
#### 1.4. Feedback System

1.4.1. Institutions obtains feedback on the academic performance and ambience of the institution from various stakeholders such as Students, Teachers, Employers, Alumni etc., and action taken report

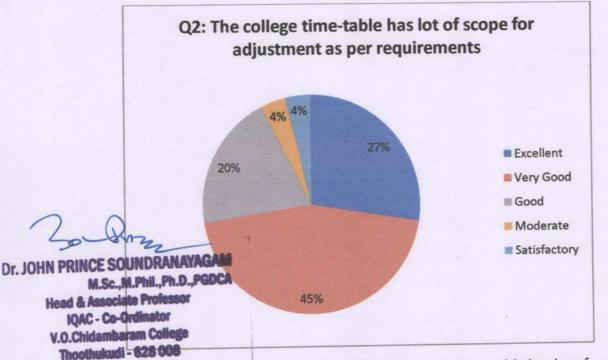
## **Faculty Feedback Analysis**

## 2019-2020

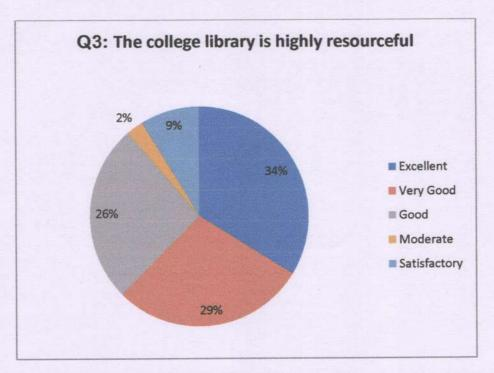
#### V.O.C. Chidambaram College, Tuticorin – 628008 Faculty Feedback Analysis Academic year: 2019 – 2020



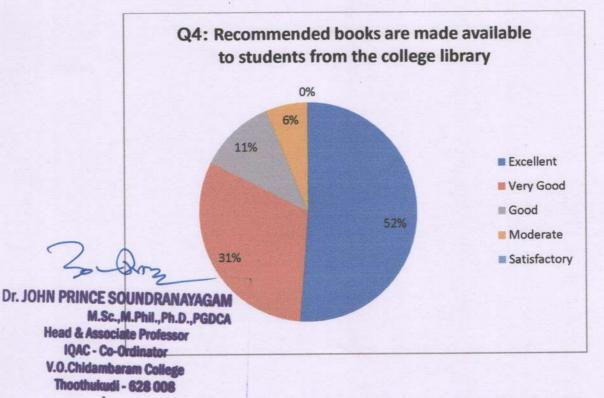
This chart shows that 86 percent of the faculty have answered to this question with 'Excellent' and 'Very Good', which means that the vast majority of the faculty consider the academic environment favorable for effective teaching.



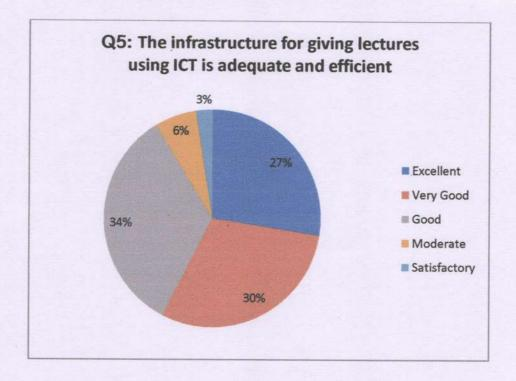
This chart shows that the faculty feel that the college time-table has lot of scope for adjustment as per requirements.



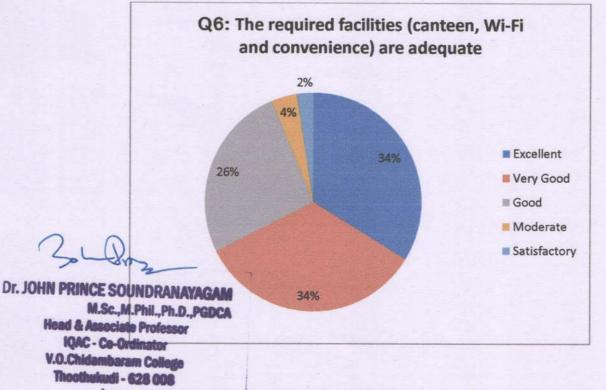
This chart shows that the majority of the faculty feel that the college library is highly resourceful.



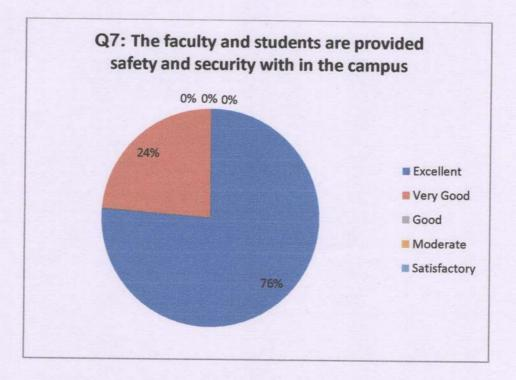
This chart shows that the vast majority of the faculty concur that the recommended books are made available from the college library.



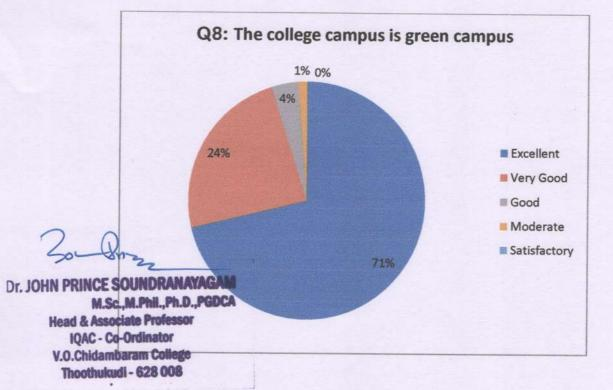
This chart shows that a major percentage of the faculty strongly agree that the infrastructure for giving lectures using ICT is adequate and efficient.



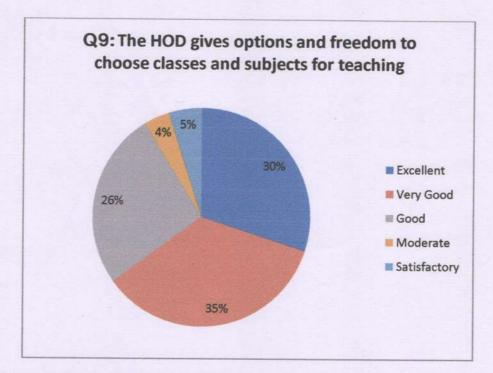
<sup>\*</sup>This chart shows that majority of the faculty agree on the adequacy of the required facilities like the canteen, Wi-Fi and convenience.



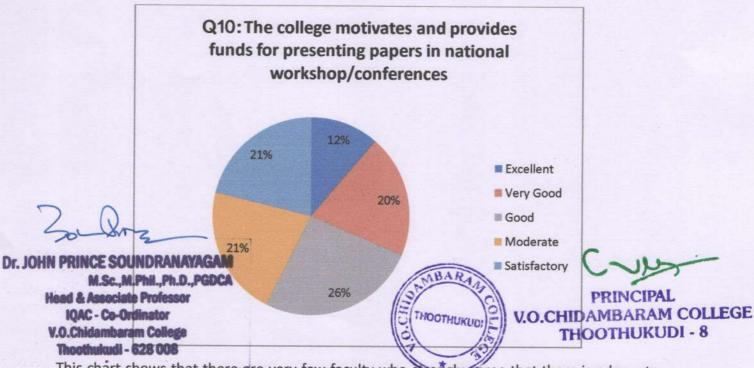
This chart shows that the faculty consider the campus safe and secure. This is obvious from the vast majority of the faculty choosing to answer as 'excellent'. This gives a good reason for the college to be a sort after place for study, apart from academic excellence.



This chart shows that the faculty unanimously consider the college campus as a green campus. This makes the campus a healthy environment to teach and study.



This chart shows that there arethat there is freedom to choose classes and subjects for teaching. This is because majority of the faculty strongly agree that there is freedom in the choice of classes and subjects.



This chart shows that there are very few faculty who strongly agree that there is adequate motivation and funds for presenting papers in national workshops and conferences. This suggests that participation in national workshops and conferences can be encouraged even more through necessary measures.